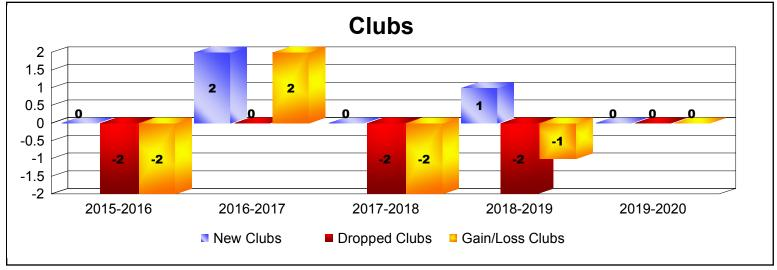
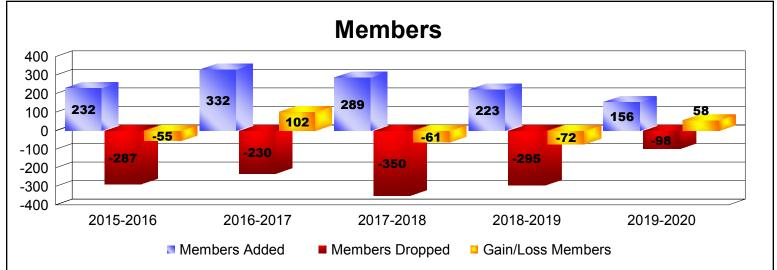
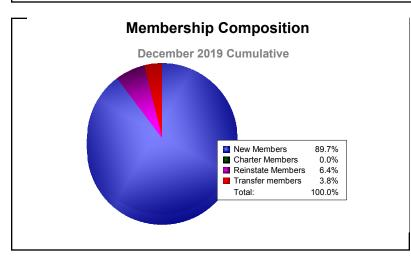
District 4 L4

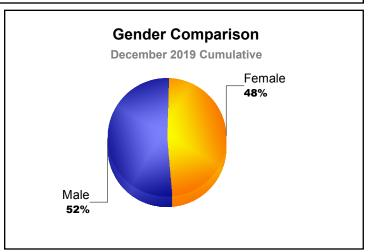
As of December 2019 Cumulative

Year	New Clubs	Dropped Clubs	Gain/ Loss Clubs	New Members	Charter Members	Reinstate Members	Transfer Members	Total Member Added	Total Members Dropped	Gain/ Loss Members
2015-2016	0	-2	-2	213	0	9	10	232	-287	-55
2016-2017	2	0	2	253	68	8	3	332	-230	102
2017-2018	0	-2	-2	252	1	10	26	289	-350	-61
2018-2019	1	-2	-1	178	24	13	8	223	-295	-72
2019-2020	0	0	0	140	0	10	6	156	-98	58
Average	1	-1	-1	207	19	10	11	246	-252	-6









MBR0065 Page 1 of 1 1/6/2020 4:35:16AM